pēbēo MIXEDMEDIA

HYPE UP
YOUR ARTSTYLE!

LOOKING FOR NEW WAYS TO EXPRESS YOUR **CREATIVITY?**

Reinvent your ArtStyle with Pebeo Mixed Media! Discover new innovative and exciting product ranges that, when combined together and with other art media, will render astounding effects and unique results. The addition of inclusions, the choice of surface and the combination of different mediums will determine the result guaranteeing the uniqueness of every creation.

PUSH THE LIMITS AND LET YOUR **IMAGINATION RUN WILD!**



www.pebeo.com

Follow us on









EFFECTS:

Vitrail

Colored glass effects



Colors, Dyna effects & mediums (texture, relief and finish)

(FANTASY)

Honeycomb & hammered effects



Resins & Mirror effect metal leaf

SURFACES :

- Liquid Art Panels
- Canvas
- Wood
- Metal
- Glass
- and more!

INCLUSIONS :

- Photos
- Paper
- Metal leaf
- Found items

I truly enjoy the new Mixed Media products by Pébéo as the creative possibilities are endless. I love the Fantasy collection with the Moon and Prisme effects, marvelous colors that create spectacular abstracts. The resin products are easy to use and work with, and the results will simply astonish you. You are sure to discover the artist within with these new unique products. MY ARTSTYLE

MADDYLANE

MAUDE CHARLAND-LALLIER

Working with mixed media techniques using Pébéo products is pure joy. These products allow unequaled liberty of movement and a

multitude of possibilities in relation to colors, textures as well as the numerous effects obtained from the combination of different products. The results are both surprising and endless.

MY ARTSTYLE



Color, texture, shape, and light define unique and ever-changing applications

of these new-age mediums produced by Pébéo. Ideas may or may not be preconceived, as I allow the paints and mediums to interact in a spontaneous manner in order to create an impactive visual effect.

> DENNIS METCALF

NEW! Pebeo MIXEDMEDIA NCLUSIONS HYPE UP YOUR ARTSTYLE! www.pebeo.com

MIXEDMEDIA

DISCOVER THE COMPLETE RANGE AND MULTIPLY THE EFFECTS!

mix textures mix colors dare to experiment







www.pebeo.com

Combine Pébéo's Fantasy textured effect colors with Vitrail stained glass effect colors and mediums and colors from the Studio Acrylics range along with Gédéo resins and mirror effect metal leaf to obtain stunning and unique creations!

THE POSSIBILITIES ARE ENDLESS!



Solvent-based colors that self-manipulate over time to create honeycomb effects. To be applied generously



Solvent-based colors with hammered effects that appear instantly upon application. To be applied in thin or thick layers on horizontal surfaces.



Solvent-based colors with opalescent and transparent stained glass effects. To be applied in thin or thick layers with a effects can be obtained by combining with Fantasy colors.



Dimensional paint in a tube with a nozzle for creating outlines or to be used as a barrier to retain liquid paints such as Vitrail or Fantasy colors.



Transparent, solid and easy to work with. The two component epoxy system (resin and hardener) allows for obtaining glass paste be tinted with Vitrail colors



Multi surface, high gloss mirror effect metal leaf for enhancing and highlighting selected areas of an artwork To be used with relief gilding paste or standard gilding paste.



High Viscosity, satin finish acrylic to be used pure or combined with mediums depending on the desired effect Range includes Dyna and fluorescent colors.



Framed, coated, hardboard panels with borders. Especially designed to "pour" liquid creation of artworks

















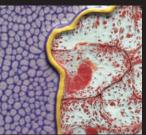




DARE TO EXPERIMENT



Studio Acrylics Fantasy



Prisme & Moon



Gédéo Resins



Gédéo Mirror Effect **Metal Leaf**

Fantasy

TWO RANGES OF OPALESCENT, REACTIVE PAINTS THAT CREATE AN ARRAY OF INFINITE EFFECTS, DESIGNS AND TEXTURED APPEARANCES. GIVE MAGNIFICENT ABSTRACT EFFECTS WHEN DROPPED OR POURED ON A HORIZONTAL SURFACE.



Prisme

• A range of opalescent, opaque colors that self manipulate (over time) when applied to a flat level surface to create honeycomb or repeated pattern effects with the appearance of texture.



Moon

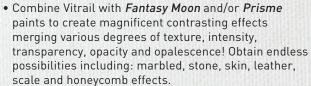
• A range of pearly, opaque colors that immediately render a hammered or marbled effect when applied to a flat level surface.



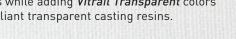
SURFACES

Vitrail

DISCOVER ALTERNATIVE MIXED MEDIA USES FOR VITRAIL, BEYOND TRADITIONAL STAINED GLASS EFFECTS.



• Add Vitrail paints to Gedeo Crystal clear resin to create an unlimited range of brightly colored casting resins. Adding Vitrail Opaque colors results in lighter, pastel shades while adding Vitrail Transparent colors results in brilliant transparent casting resins.



Liquid Art Panels, glass, canvas, metal, mirror, Plexiglas, acetate, plastics, paper, ceramics and more!

Brush, drop, drizzle or pour, for more precise details use an applicator bottle and Minerva tip.

→ Add up to 10% Vitrail color to tint already mixed

Gedeo Crystal clear resin. → Paint over various acrylic mediums using Vitrail to

VITRAIL Transparent 45 ml

create textured and dimensional effects.

VITRAIL Opaque 45 ml COLORS



Vitrail **Cernes Relief**

THE PERFECT SOLUTION FOR **EASILY ADDING DIMENSIONAL EMBELLISHMENTS OR CREATING BARRIERS FOR LIQUID ART MEDIUMS** IN YOUR MIXED MEDIA ARTWORK.

• Dimensional paint in a tube with a nozzle for creating outlines, highlights, metallic embellishments, designs in relief, or to be used as a barrier to retain liquid paints such as Vitrail or Fantasy Moon and Prisme.



Liquid Art Panels, glass, canvas, metal, mirror, Plexiglas, acetate, plastics, ceramics and more!



11 CERNE RELIEF 20 ml COLORS Including: black, transparent, lead and metallic shades.



Great results on Liquid Art Panels, glass, canvas, metal, mirror, Plexiglas, acetate, plastics, ceramics and more!

Although it may be brushed on, the extraordinary, unique effects are best pronounced if poured or dropped onto a flat horizontal surface. The thicker the application, the more defined and exaggerated the effects are. Once applied, the paint will self-manipulate and evolve into astonishing contrasting effects of varied textures, designs, opacity and luminescence. If desired, it may be manually manipulated to control some of the specific designs.

→ When combined with one another, or with Vitrail paints, astonishing abstract combinations of luminous colors are created.

→ Apply in thick coats for amazing marbled, honeycomb and precious stone effects!



FANTASY Prisme 45 ml COLORS



FANTASY Moon 45 ml



Studio Acrylics

WORK NOTHING BEATS STUDIO ACRYLICS HIGH VISCOSITY!

Studio Acrylics High Viscosity

• The colors are perfectly suited for mixed media and work in dimension because of their thick consistency. They retain the brush or knife stroke and can be used pure or mixed with Pebeo Studio Acrylics mediums depending on the desired effect. Colors are very adhering allowing for inclusions, layering, collage work and more. The range includes 7 Dyna and 3 fluorescent colors. Dyna colors are formulated from interference pigments that allow the colors to change depending on the angle of light refraction.





Studio Acrylics


Mediums

 The extensive range of Pebeo Acrylic mediums offers unlimited opportunities for experimenting with creative inspiration to render an array of mixed media effects.

HELPFUL HINTS

→ Use Studio Acrylics Gel mediums or Modeling Pastes to create a dimensional base prior to other applications, Bindex for collage or inlays, Sand textured gels for texture...

→ Enhance with Fantasy Moon and Prisme, Vitrail, Gedeo resins, Studio Acrylics colors...





WHEN IT COMES TO DIMENSIONAL

Gédéo Mirror Effect Metal Leaf

A FUN AND SIMPLY WAY TO ADD HIGH **GLOSS MIRROR EFFECTS TO YOUR** MIXED MEDIA CREATIONS.

• Multi surface, high gloss sheets of mirror effect metal leaf to be placed over selected areas to highlight and enhance artworks.

Can be applied using gilding paste on most surfaces: Liquid Art Panels, glass, wood, metal, terra cotta, ceramics, paper and cardboard, canvas, mirror, Plexiglas, plastics, as well as on jewelry bases and decorative objects.



Clean and easy application (non-volatile product, no product loss) with Gédéo Relief Gilding Paste. Allow gilding paste to dry until it becomes transparent, then apply light pressure to the colored side of the leaf to transfer the colored mirror effect.

MIRROR EFFECT METAL LEAF



HELPFUL HINTS

→ Hand wash with soft cloth.



Gédéo Relief Gilding **Paste**

• Ready-to-use preparation allowing thick applications for creating dimensional effects when applying metal leaf.



SURFACES

Adapts to the application of mirror effect metal leaf and metal leaf on most surfaces: Liquid Art Panels, glass, wood, metal, terra cotta, ceramics, paper and cardboard, canvas, mirror, Plexiglas, plastics, as well as on jewelry bases and decorative objects.



Direct application from the nozzle tube or with a painting



HELPFUL HINTS → Supports a light hand wash with a soft cloth.

→ Starts being dry after one hour depending on the thickness of the application.

Gédéo Resins

PÉBÉO OFFERS A NEW RANGE OF RESINS TO MULTIPLY THE POSSIBILITIES OF CASTING AND THUS MEET ALL THE **EXPECTATIONS OF CONSUMERS. WITH A TWO-COMPONENT** EPOXY RESIN SYSTEM, GÉDÉO RESINS ARE EASY TO USE: TWO PARTS RESIN TO ONE PART OF HARDENER. GÉDÉO RESINS ARE PERFECT FOR MIXED MEDIA APPLICATIONS: INCLUSIONS, CASTING OF OBJECTS, COLLAGE WORK OR SIMPLY "POURED" TO CREATE ABSTRACT ART OR BE APPLIED IN SPECIFIC AREAS.



Pearl Resin - Colour Resin

plastics, ceramics, as well

as on jewelry bases and

decorative objects.

SURFACES As a cast item added to any surface, or directly on Liquid Art Panels, glass, canvas, metal, mirror, Plexiglas,



APPLICATION

Poured directly or with a dropper. Inclusions may be added or attached to surfaces with appropriate adhesives.



HELPFUL HINTS

- → LOW odor, easy to use, 2:1 ratio, extended open time. → May be cast in any silicone molds (Pebeo molds, Siligum molds), and used as inclusions, embellishment, friezes... in mixed media.
- → Crystal resin may be tinted with Vitrail up to 10% for a limitless range of colors.
- → Resins may be poured into Liquid Art Panels pure or with various color and opacity combinations to create a wide range of magnificent effects such as precious stones, marbling, glass paste and more.
- → To add depth and striated effects, pour GEDEO Pearl resins into the transparent colored resins. → For layered effects, apply a thin first layer, allow to
- cure, and then pour a second layer on top. → To add inclusions, pour a thin first layer, allow to cure, then add objects and pour a second layer.
- → Resins may also be poured over dry Fantasy and Vitrail colors for adding depth and shine to creations.



All mixable to create a full range of transparent, opaque, pearlescent and metallic colors.

Gédéo **Glazing Resin**

RESIN ADDS RELIEF TO FLAT SURFACES. ROUNDED EDGES ARE CONTROLLED BY THE PRODUCT.

TRANSPARENT AND SOLID, GLAZING

• A clear high gloss resin that will create, through surface tension, self rounded edges without spilling over when applied to a flat, level surface. Adapts to various shapes and surfaces.



SURFACES

Applied as a high gloss coating to works of various mediums on most surfaces: Liquid Art Panels, glass, canvas, metal, mirror, Plexiglas, plastics, ceramics, as well as on jewelry bases and decorative objects.



APPLICATION

Adds a magnifying effect and a precious aspect to painted pieces (Fantasy, Vitrail, Studio Acrylics).



Liquid Art Panels

IDEAL FOR POURING LIQUID MEDIUMS SUCH AS GÉDÉO RESINS, FANTASY PRISME AND MOON, VITRAIL, LIQUID ACRYLICS, WAXES AND MORE.

• Framed, coated, hardboard panels with a 1/8" lip to contain liquid art mediums of all kinds. Specifically designed to "pour" liquid mediums for the creation of artworks - such as the "self manipulating" products of Fantasy special effects paints, Vitrail, Studio Acrylics, Gédéo resins, waxes and many more. Available in 7 sizes.



APPLICATION

Perfect for mixed media applications including: abstract artwork, collage, inclusions, layering, encaustic work and all other forms of fine and decorative artwork where liquid retention is required.



HELPFUL HINTS

- → Be sure to use the appropriate primer (if required) for the medium you have selected (no primer needed with Fantasy, Vitrail, Gedeo or acrylics).
- → Depth 1/8" (width and height) wood lip. → Best results are obtained on a level surface. The use of a level is recommended.
- →Temperature and humidity may affect the drying time of most art materials applied to Liquid Art Panels. Choose a dry, room temperature environment.
- → Be sure to cover the artwork during the drying process to protect it from the dust and debris.